- ¡Vámonos!
- 1. Choose whether you want Homework option 1 or 2 for this week. They're on the table
- 2. Place last week's completed homework in the black bin
- 3. Take today's note sheet from the table
- 4. Make your way to your seat
- 5. <u>Vámonos</u>: In the next box write as many different ways of saying "hello" that you know in English. Then write as many ways of saying "goodbye" that you know in English until time is called.

Los Anuncios

- Homework #1 due today Homework #2 due next Monday
- Friday quiz on this week's material
- Still accepting signed syllabus and family survey hand into the black bin ASAP

Organizing our binders

Section 1: Vámonos

Section 2: Notes/Classwork

Section 3: Homework/Quizzes

Section 4: Unit Vocabulary Sheets

Where to leave your binders:

On the designated area of your shelf.

Binder check:

You will leave your binders with me **once a month** for a binder check.

This is equal to a quiz grade.

Horario


- Reviewing the alphabet
- Los apuntes
- Un momento de la cultura
- Greetings and Farewells worksheet
- Speaking Practice
- Vocabulario Faceoff
- Pasaporte

Objetivo

I can greet people, ask how they are, and give a farewell in a polite way


https://www.youtube.com/watch?v=5MJbHmgaeDM

Reviewing Friday's lesson... Let's practice spelling his name



¡Escriben en sus papeles!

Hello!



Buenos días

Good morning



Buenas tardes

Good afternoon



Buenas noches

Good evening



¿Cómo te llamas?

What's your name?



Me llamo...

My name is...





And you? (INFORMAL)

Use "tú" informally with:

- friends
- siblings
- people you know well
- classmates
- children



And you? (FORMAL)

Use "usted" formally with:

- teachers
- principals
- doctors
- grandparents
- people you don't know too well
- strangers
- authority figures

Estoy bien I am good.

Estoy mal



Estoy más o menos Estoy así así




I'm so - so



Hasta Luego
See you later

Hasta mañana

See you tomorrow



Adiós

Goodbye

Mucho gusto

Pleased to meet you



Gracias

Thank you



De Nada



Por favor

Please



Lo siento

I'm sorry





Ejercicios de fluidez

- With a partner next to you, you will switch on and off reading down each column of words
- If you mispronounce a word, your partner (coach) will help you will it, and you will repeat it back 3 times
- Read as many words as you can before time is called then switch partners

Un momento de la cultura

- If you are in a business meeting, after greeting someone, you should give them a handshake
- Cheek kissing is a common form of greeting family members and friends in many parts of Latin America
- Sometimes it isn't even necessary to know a person well if you're cheek kissing
- Normally it's between a man and a woman or a woman and a woman. In parts of Argentina, Chile, and Uruguay, it is also between a man and a man

FORMAL YOU	<u>vs.</u> INFORMAL YOU
usted	tú
 parents grandparents teachers authority figures anyone older than you 	 younger brothers/sisters classmates friends anyone younger than you



GREETINGS AND FAREWELLS

Como un

clase,

<mark>vamos a</mark>

completar

- Your alarm clock just went off, and your mom walks in to ensure that you're up and moving. To greet her, you would say
 - 2) You run in to your Spanish teacher at Target at 9 PM, what do you say?
 - 3) You're with your friends, and your mom texts you that you need to come home for dinner. You tell your friends "see you later," you'd say
- 4) Lunch is over and you're on your way to Spanish class. To greet your teacher, you'd say
- 5) It's your little brother's bedtime. To tell him "good night," you'd say
- 6) To say "hello!" to your best friend at any time of the day, you would say
- 7) It's finally Friday! To bid farewell to your friends and teachers, you would say

 | | Que tengan un buen fin de semana! (Have a good weekend!)

Work through the back side of the worksheet until time is called.

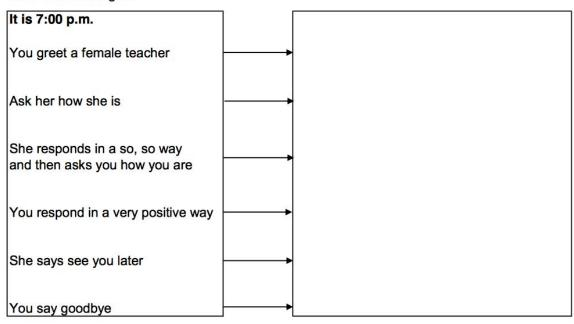
How are YOU?

Choose whether we would use A."¿Cómo está? or B. "¿Cómo estás?" for the following people:

1.	Your little brother:	5. A police officer:
2.	Your principal:	6. President Obama:
3.	Your pet goldfish:	7. classmate María:
4.	Señora Rodriguez:	8. your best friend:

SALUDOS Y DIÁLOGO

Write into a dialogue:



Speaking Practice - A typical conversation

```
Persona 1: ¡Hola!
```

Persona 2: ¡Hola ___(name)___!

Persona 1: ¿Cómo estás?

Persona 2: Estoy ___(say how you feel)_ ¿y tú?

Persona 1: Estoy ____(say how you feel)____

Persona 2: Hasta luego

Persona 1: Adiós

VOCABULARIO FACEOFF!

- The room will be divided into two teams
- Each team will send up one person at a time
- The person who comes up has to stand with his/her back to the board
- Profe. Imhoff will write a vocab word on the board. It is up to the team to give the person at the front of the room clues to figure out what the Spanish word/phrase is WITHOUT saying the word/phrase
- Each team has 30 seconds to get their teammate to guess the word. If the word is not guessed within that time frame, the other team will get the point.



- Notes away
- Reminder about pasaporte and learning log: not graded but checked over
- Pasaporte: exit tickets that I use as a check for everyone's understanding of what we learned that day
- Learning log: a place for you to say what you learned and why it's important

PASAPORTE SIDE:

- 1. Write today's date and write today's objective
- 2. Create a conversation between two people on your sheets. You may choose names for them. Be sure they greet each other, ask how the other is, and say goodbye all in español!

LEARNING LOG SIDE

- 1. Draw a line under what you wrote last
- 2. Write today's date, what you learned, and why it's important