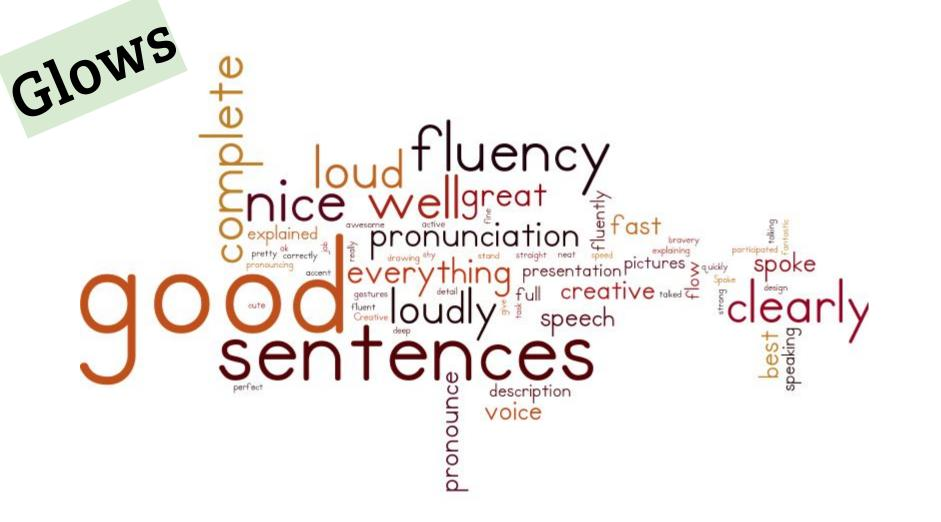
- 1. Take today's notes, a piece of paper, and a scissors
- 2. Take your seat
- 3. *Vámonos!* Answer the following questions in the next box of your sheets
  - a. What is a noun?
  - b. What is a subject of a sentence?
  - c. What is the subject of these sentences?
    - i. The cat eats chicken
    - ii. My brothers are playing basketball
    - iii. I love hamburgers
    - iv. My best friend goes to church on Sundays
    - v. All of the teachers eat lunch at noon.
  - d. What is a subject pronoun?

#### Los Anuncios

- Test next Tuesday and Wednesday
- Hand in projects and homeworks if you didn't hand them in yesterday
- Check out my website to begin reviewing
  Profeimhoff.weebly.com

#### Wordles from yesterday's presentations





#### Objetivo

# I can understand what a subject pronoun is and when to use it

#### Horario

- Hablamos
- Subject pronoun review
- Foldable
- Practicamos
- White Boards
- Kahoot
- Pasaporte/Learning Log

### ¡Hablamos!

- 1. Share your *nombre*
- 2. Tell a sentence describing yourself

#### TODO EN ESPAÑOL (in complete sentences)

#### Saque sus papeles para hoy en silencio









A subject pronoun <u>REPLACES</u> the person or thing performing the <u>ACTION IN A SENTENCE</u>.

Example in English: I eat ice cream

I = subject pronoun Eat = verb

Example in English: We swim in the pool

We = subject pronoun Swim = verb

#### They replace people's names

Example:



#### Sarah eats pizza $\rightarrow$ She eats pizza

Example:

Mike and Bill play soccer  $\rightarrow$  They play soccer




**<u>iA practicar!</u>** Underline the subjects in the following sentences and then write **the subject pronoun** that you would use to replace it in English (*first column*) and Spanish (*second column*).

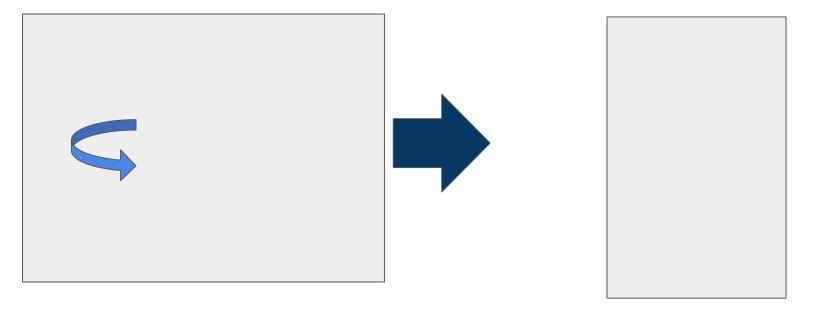
| Sentence                                   | (English) Subject Pronoun | (Spanish) Subject Pronoun |  |
|--|---------------------------|---------------------------|--|
| Dalia is very intelligent.                 |                           |                           |  |
| Julio and Bruno listen to music every day. |                           |                           |  |
| Alicia and I love coffee.                  |                           |                           |  |
| You and Maria swim at the pool.            |                           |                           |  |

Vamos a crear un "foldable" Everyone needs a pair of scissors, something to write with, and a blank sheet of paper

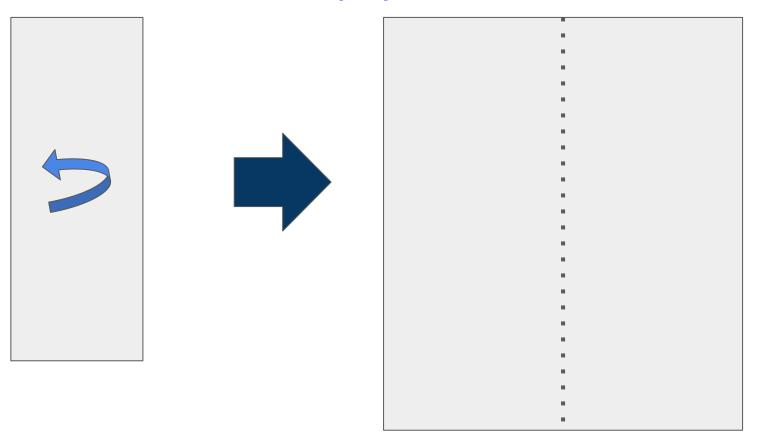
### ¡Escucha, clase!



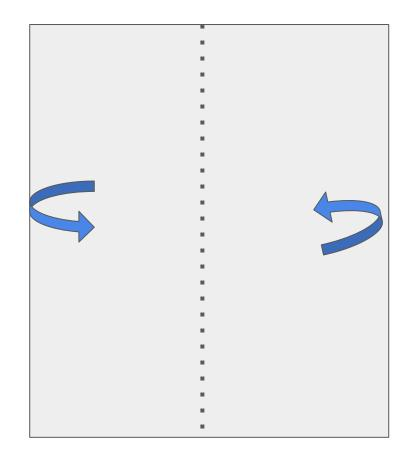
#### Dobla como una "hamburguesa"

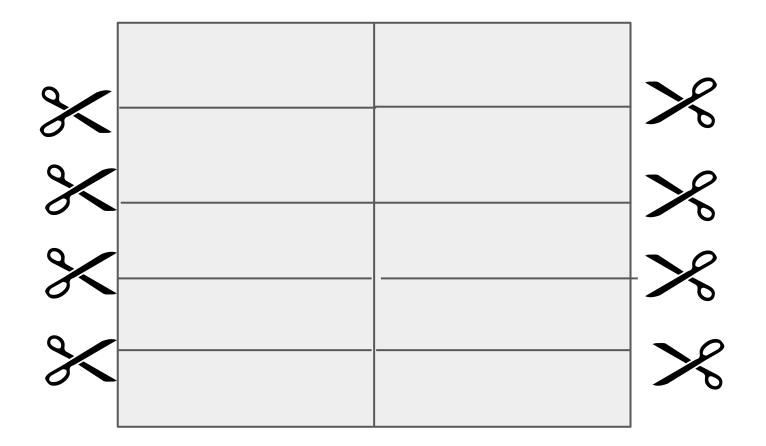


#### Abra el papel



#### Dobla al centro dos veces





#### En el <mark>exterior</mark> de su papel, escribe....

| уо    | nosotros |  |
|-------|----------|--|
| tú    | vosotros |  |
| él    | ellos    |  |
| ella  | ellas    |  |
| usted | ustedes  |  |

#### En el interior de su papel, escribe....

|                   | we                               |  |
|-------------------|----------------------------------|--|
| you<br>(informal) | you all (informal)<br>SPAIN ONLY |  |
| he                | they                             |  |
| she               | they (all girls)                 |  |
| you (formal)      | you all (formal)                 |  |

https://www.youtube.com/watch?v=PADpJ3rcwa4

Let's use these pictures to try and figure out which subject pronoun we should use!

#### talking about these people...



#### talking about these people...




#### If you were talking **to** these people you would use...



#### talking <mark>about</mark> her...



#### If you were a part of this group, you would use...



#### talking <mark>about</mark> him...



#### Instrucciones:

### En silencio y independiente, completa secciones de "mild" y "medium" y

"spicy"



### (If you finish before time is called, work on your study guides)

#### MILD PRACTICE:

- 1. Talking about myself: \_\_\_\_\_
- 2. Talking about my sister: \_\_\_\_\_
- 3. Talking to my principal: \_\_\_\_\_
- 4. Talking about my family and I: \_\_\_\_\_
- 5. Talking to my BFF: \_\_\_\_\_
- 6. Talking about my father: \_\_\_\_\_
- 7. Talking about my class and I: \_\_\_\_\_
- 8. Talking to 4 teachers:
- 9. Talking about my grandma: \_\_\_\_\_
- 10. Talking about my soccer team and I: \_\_\_\_\_

#### MEDIUM PRACTICE:

- 1. Jaden y yo: \_\_\_\_\_
- 2. mis padres: \_\_\_\_\_
- 3. Tú y yo: \_\_\_\_\_
- 4. Usted y Profe. Imhoff: \_\_\_\_\_
- 5. La clase y tú: \_\_\_\_\_
- 6. Jamel y Nirobi: \_\_\_\_\_
- 7. Destiny y Enreika:
- 8. Cora y Jasmin: \_\_\_\_\_
- 9. Las amigas: \_\_\_\_\_
- 10. Mi hermano y yo: \_\_\_\_\_
- 11. Los estudiantes: \_\_\_\_\_
- 12. El novio: \_\_\_\_\_
- 13. Kim Kardashian y Kanye West: \_\_\_\_\_
- 14. Lebron James y Stephen Curry:
- 1.

#### White Boards

- 1. This is done at a level 0 voice
- 2. This is done independently
- 3. Don't put your boards up until you hear *"uno, dos, tres"*
- 4. Erase your board each time



### *Escribe...* which subject pronoun you use when talking **TO** an authority figure



### *Escribe...* which subject pronoun you use when talking **about** your mother



### *Escribe...* which subject pronoun you use when talking **TO** your BFF



# *Escribe...* which subject pronoun you use when talking **about** yourself and your class



### *Escribe...* which subject pronoun you use when talking **about** your little sisters



### *Escribe...* which subject pronoun you use when talking **about** yourself



### *Escribe...* which subject pronoun you use when talking **about** the Panthers



# *Escribe...* which subject pronoun you use when talking **TO** all of the teachers at Garinger



### *Escribe...* which subject pronoun you use when talking **ABOUT** the president

#### Kahoots etiquette

- You have until the timer goes off to log into your chromebook, sign into kahoot, and wait silently
- Once the timer goes off, we will begin
- NO shouting out answers
- We will review each one

#### todaysmeet.com/lmhoff

#### Pasaporte side

- 1. Write today's date and objective
- Choose THREE of the six subject pronouns we learned today and tell me...
  - a. What they mean in English
  - b. An example of who you would use it for

#### Learning Log side

- 1. Write today's date
- Write what you learned today and why it's important